Battery Management System

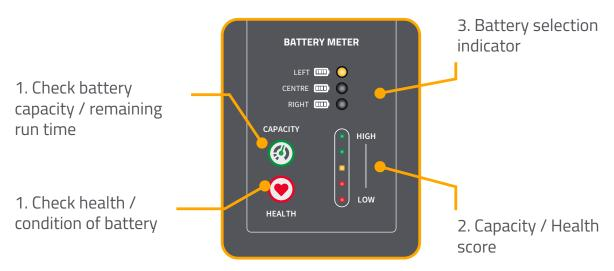


Evo1 Guidance

Evo1 features an onboard battery monitoring system (BMS) which optimises the power management of the signal. It ensures optimum signal run-time and gives feedback on battery health.

Usage Instructions:

- 1. Press Capacity or Health to check the remaining runtime/battery condition
- 2. Score will illuminate from High (good) to Low (bad)
- 3. Press capacity again to cycle between Left, Centre and Right batteries.

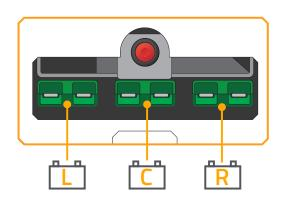


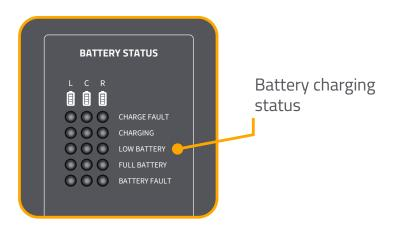
Charging

Evo 1 has an onboard charging socket, which works in combination the Battery Management System. The BMS highlights the different charge states as it moves from Charging to Full Battery.

Usage Instructions:

- 1. Connect Evo1 wall charger to Evo1 unit using the sockets provided
- 2. BMS will indicate that the system is charging
- 3. When fully charged, power off Evo1 wall charger and disconnect charging cables from Evo1 unit.
- 4. If Charge Fault illuminated, immediately turn off wall charger and investigate
- 5. If Battery Fault illuminated, immediately turn off wall charger and remove battery to quarantine.





For more information:

Call: 0345 460 9999 or email: info@trafficgroupsignals.com